

Plexus



Metal-framed storage has become increasingly popular in workspaces. Our Plexus system has been designed to be as aesthetically pleasing as it is flexible.

Your Workspace - Marketing Manager

Standard Plexus

Far from basic our standard options allow you to create a custom unit to meet your specific needs.

- Four compartment sizes.
- An almost endless range of MFC finishes.
- Different types of wireless locks for your lockers.
- Elements that can be moved around as your needs change.

(See *configure* p.10)

Bespoke Plexus

If you are inspired by something you've seen, tell us, and we can help create it. The opportunities are endless. If you would like to incorporate lighting into your unit, add a TV or whiteboard or need a different size structure; we are here to bring your vision to life.

(See *inspire* p.22)





size of compartments co

no. of configuation compartments





elements









Designing Your Plexus Unit


H400 x W400 x D400

Plexus units are specified by how many columns wide and compartments high they are. Units with multiple columns share single uprights. Each standard unit comes with 100mm legs and adjustable feet.

All standard Plexus units are 400mm deep. We offer two compartment heights – 400mm and 600mm, and two compartment widths – 400mm and 600mm. Although one size is commonly used at a time, the four variations can be combined.

met de lor

H600 x W400 x D400



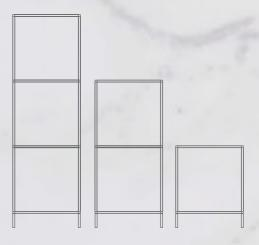
3 2 1

Configuration Examples

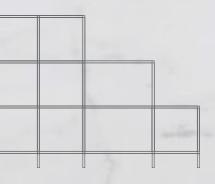
1

2

H600 x W600 x D400



3





Choosing Your Elements

We call our shelves, boxes and planters 'Elements' i.e. the parts that make up the whole structure. Each Element has been designed so that it can be installed, moved and re-installed easily. We provide instructions on how to do this yourself, or our team can return to site and re-configure them as required.







Closed Cube



Locker

Shelf



Cupboard

Open Cube



Planter



Glass Shelf



Glass Panel



Back Panel



12 | www.yourworkspace.com/plexus



Shelf Our most utilitarian and basic element.

Locker Secure work or personal items with a range of wireless locking systems (as shown on p.18).

Back Panel Create a chunky, solid look with our additional décor panels.

Open Cube Give greater structure to units that divide spaces.

Finishes

Plexus Elements are available in a wide range of MFC finishes, some of which we've curated below. We're happy to help match to your existing or new décor. Please note that finishes may be affected by minimum board quantities (ask us for more details).

Earth

Cascina Pine H1401	Pewter Halifax Oak H3176	Vintage Santa Fe Oak H1330		Forest Green U606
Wind				
	and the second second			17 F
Cream White W911	White Carrara Marble F204	Whitewood H1122	Silk Grey U707	Black Pietra Grigia F206
Fire				

Garnet Red Tobacco Pacific Graphitewood

Walnut H3702 H1123

Water

U340



Sorbet Orange Indian Red

U390



U399

Metallic Grey Siena Titanium D853 Marble F095

Niagara French Blue U515

Green U646



Indigo Blue



Lockers | Cupboards Black Pietra Grigia F206 Open Cube | Closed Cube | Planters Solid Soft Black U8991

Special Finishes

The standard colour for our Plexus frames is black, but we can spray the system to meet any different colour requirements. We are also happy to investigate the construction of Plexus Elements in other materials, such as plywood.

Ask us for more information.

Plexus | Office

Locks

Our Plexus Locker Element can be customised with a number of different wireless locking mechanisms from key to RFID, as shown below.

Not sure where to start? We're happy to help you find the lock most suited to your needs.

Mechanical





Manual

Key Lock

Espagnolette Combination

RFID



Corona

Sola RFID

Push-button





Combipad

Push-button lock Sola 3 Keyed Axis Keyed

18 | www.yourworkspace.com/plexus















Plexus | Sanctuary

Open Boxes | Lockers | Planters Lava Grey Fleetwood H3453

Grey-Beige Tossini Elm H1210



Pasadena Pine H1486

22 | www.yourworkspace.com/plexus









Plexus | Metropolis

Shelves | Closed Cubes Amazon Green U660 Shelves | Closed Cubes White Levanto Marble F812



White Chromix F637

24 | www.yourworkspace.com/plexus



Your Vision

At Your Workspace we will work with you to realise your vision. We offer our clients an end-to-end solution, with a single point of contact. With decades of experience in furniture design, manufacturing and installation, we are confident that we can create the right storage solution for your needs.

Having a factory based in the UK allows us a degree of control over production that most other British manufacturers lack. Our strong partnerships with the best global suppliers mean we have the best range of locking options on the market, and access to a huge range of quality materials. We're also able to produce matching office furniture and storage products.

Ready to upgrade your workspace?

We can help.







concept

design

- manufacture
- delivery & installation

Contact us

Head Office

- Mill Lane, Fullbridge Maldon, Essex CM9 4NX United Kingdom
- (() +44 (0)1621 855 053
- marketing@yourworkspace.com
- www.yourworkspace.com

Showroom



Ground Floor 11-12 Great Sutton Street Clerkenwell United Kingdom





Brochure correct at time of publication. Please see Terms & Conditions: www.yourworkspace.com/terms-conditions